STUDY OF TARGETS TO PRODUCE MOLYBDENUM-99 USING 30 MeV **ELECTRON LINEAR ACCELERATOR***

A. Shaikh[†], T. Dixit[‡], A. Deshpande, R. Krishnan

Society for Applied Microwave Electronics Engineering and Research (SAMEER), Mumbai, India

Abstract

In this paper, two approaches to produce 99Mo are studied using GEANT4 Monte-Carlo particle simulation software. In the first approach, converter target, bremsstrahlung photons are generated in a high Z target. The emitted photons hit ¹⁰⁰Mo, secondary target, producing ⁹⁹Mo through (γ, n) reaction. In the second approach, direct target, high energy electron beam hits ¹⁰⁰Mo target, where both (e, γ) and (γ, n) reactions take place simultaneously. A 30 MeV, 5-10 kW beam power electron linac is under development at Society for Applied Microwave Electronics Engineering and Research (SAMEER). The acceleration gradient required to achieve 30 MeV energy will be provided by two electron linear accelerators operated in series configuration and the high average beam power will be achieved by running the system at high duty operation. Main aim of this study is to optimize experimental parameters in order to maximize specific activity of 99Mo. Since, 100Mo is very expensive material therefore judicious use of the material is very important. Hence, optimization of electron beam energy and target dimensions are studied in detail in both the approaches. It is found that direct approach gives higher specific activity compared to the converter approach.

INTRODUCTION

^{99m}Tc is a widely used radioactive tracer isotope in nuclear medicine due to its short half-life. The parent radio nuclei of ^{99m}Tc, ⁹⁹Mo, has a half-life of 65.976 hours long enough to facilitate transportation to faraway locations. As of now, the production of 99Mo depends mainly on reactorbased technology using Highly Enriched Uranium (HEU) target. But many of the big reactor facilities are either closed down or near their end of operation in coming few years [1].

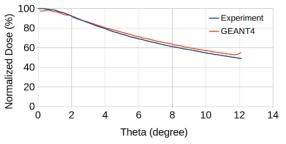


Figure 1: Comparison of 6 MeV linac experimental data with GEANT4 output.

†skaqsa.95@gmail.com

Therefore, a lot of efforts are being made worldwide to produce ⁹⁹Mo using alternate technologies [2-4]. Use of accelerator is proposed as one of the most effective future ideas for producing 99Mo by means of photo-neutron conversion of ¹⁰⁰Mo. In this paper, we will be optimizing electron beam energy and target design to produce 99Mo through ¹⁰⁰Mo (γ, n) ⁹⁹Mo reaction. Before we start with the optimization, we shall validate GEANT4 code which is used to obtain the final results.

GEANT4 OUTPUT VALIDATION

Validation of GEANT4 photon output is done by comparing it with the experimental data from SAMEER's 6 MeV linac.

In the experimental set up, photons coming out of the linac are collimated in a half cone angle of 12° in the forward direction and the dose measurements are done on Radiation Field Analyzer (RFA) placed at 1 m from target location. Target assembly consists of a 6 mm diameter circular pellet of tungsten with 1.5 mm thickness. It is backed by copper of 2.5 mm thickness. The beam diameter measured experimentally using indirect approach is ~3 mm. In GEANT4 simulations, a circular electron beam of 1.5 mm radius and 0.1 mm standard deviation with gaussian profile of 6 MeV energy and 0.5 MeV sigma is made to strike the tungsten target with copper backing, dimensions same as the experimental set up. Normalized dose output from GEANT4 is compared with the RFA data in Fig. 1. The plot shows maximum of 3% difference between experiment and GEANT4 output.

The validation of neutron output from GEANT4 is done by comparing standard neutron number data [5]. When an electron beam of 34.3 MeV hits Molybdenum target of 1 radiation length (r.l.), 12x10⁻⁴ neutrons per electron (n/e) are generated and neutron number simulated from GEANT4 gives a value of 12.28x10⁻⁴ n/e, which is comparable with the published results.

BEAM ENERGY OPTIMIZATION

When a high energy electron beam hits a high Z material it produces bremsstrahlung photons that can be used to trigger ¹⁰⁰Mo (γ, n) ⁹⁹Mo reaction. An optimum electron beam energy that gives maximum photons under the Giant Dipole Resonance (GDR) curve for ¹⁰⁰Mo (γ, n) ⁹⁹Mo reaction is determined using flux weighted average cross section (σ_a) [6]. Using Eq. (1), σ_a is calculated for various electron beam energies and plotted in Fig. 2. $\sigma_a = \frac{\sum [\Phi(E)\sigma_{GDR}(E)]}{\sum \Phi(E_{E_{th}} > 8.3 MeV)}$

$$\sigma_a = \frac{\sum [\Phi(E)\sigma_{GDR}(E)]}{\sum \Phi(E_{E_{th}} > 8.3 MeV)} \tag{1}$$

It is observed that when electron beam energy increases from 15 to 70 MeV, total number of photons and the end

MC8: Applications of Accelerators, Technology Transfer, Industrial Relations and Outreach

^{*}Work supported by Ministry of Electronics & Information Technology, MeitY

[‡]tanuja@sameer.gov.in

point energy of bremsstrahlung increases. But the increase in the photons under the peak of GDR curve (12-17 MeV) is not appreciable hence σ_a decreases after 20-30 MeV.

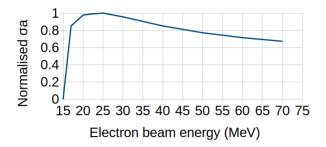


Figure 2: Flux weighted average reaction cross-section (σ_a) as a function of electron beam energy.

Threshold photon energy (E_{th}) required for 100 Mo (γ , 1n) 99 Mo reaction is 8.3 MeV and the peak of reaction cross section occur between 12-17 MeV. Whereas, the E_{th} for (γ , 2n) reaction is between 14-15 MeV. Therefore, the bremsstrahlung photons beyond 15 MeV of energy have some probability of producing 98 Mo by (γ , 2n) reaction. After comparing these cross sections, it is found that for 30 MeV electron beam, about 55% of the total number of neutrons are generated from (γ , 1n) whereas the rest of the neutrons are generated from (γ , 2n) reaction, hence not contributing to 99 Mo production [7]. Therefore, Activity of 99 Mo using neutron data is calculated as Eq. (2).

$$A = 0.55 \times N_{Mo} \tag{2}$$

Where, N_{Mo} is the number neutrons coming out of 100 Mo.

PARAMETERS OF LINAC SYSTEM

Electron linac with 15 MeV energy and 80 μA average beam current is successfully tested as a prototype development at SAMEER [8]. The acceleration gradient required to achieve 30 MeV energy can be provided by two linacs operated in series configuration. The main parameters of the system are given in Table 1.

Table 1: Linac Parameters

Parameters, Unit	Value
Energy, MeV	30
Average current, µA	350
Duty cycle, %	0.514
Peak current, mA	68
Beam power, kW	10.5
Repetition rate, HZ	400

IRRADIATION APPROACHES AND TARGET OPTIMIZATION

Two types of irradiation approaches, converter and direct irradiation, are studied in this paper.

Converter Target Irradiation Approach

In this approach, a tungsten target is placed before 100 Mo target to convert electron beam into bremsstrahlung photons to carry out 100 Mo $(\gamma, n)^{99}$ Mo reaction.

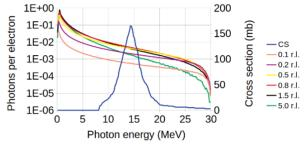


Figure 3: Bremsstrahlung photons for various tungsten thicknesses. The GDR curve (in blue) is associated with the Y-axis on right hand side showing reaction cross-section for 100 Mo (γ , n) 99 Mo reaction.

Thickness Optimization of Tungsten Figure 3 explains the behaviour of bremsstrahlung photons depending upon the thickness of tungsten target. For very thin targets many electrons come out of the tungsten without interacting completely thus producing less photons. As target thickness increases, number of photons also increases but it saturates after a few r.l. of thickness. This happens due to the self-absorption of photons inside the target. An optimized thickness of converter target is the one where there is maximum electron interaction and minimum self-absorption which is 0.8 r.l. in our case.

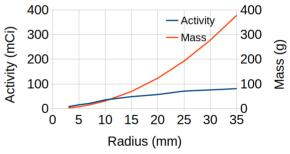


Figure 4: Comparison of increase in Mass and Activity as a function of radius of ¹⁰⁰Mo.

Radius Optimization of ¹⁰⁰**Mo** In converter target irradiation approach, (e, γ) reaction takes places in tungsten which is followed by a secondary ¹⁰⁰Mo target. The secondary target utilizes the photons coming from tungsten to produce ⁹⁹Mo through (γ, n) reaction. Simulations are done to observe the change in activity of ⁹⁹Mo with increasing radius of the secondary, ¹⁰⁰Mo, target. From Fig. 4 it can be seen that after a radius of 10 mm, increase in the activity saturates whereas the mass of ¹⁰⁰Mo keeps

CC BY 3.0 licence (© 2021). Any distribution terms of the work may

on increasing. Therefore, keeping the radius of ¹⁰⁰Mo as 10 mm will lead to its efficient use.

Direct Target Irradiation Approach

In this approach, an electron beam strikes 100 Mo target directly. Both (e, γ) and (γ , n) reactions take place in the same 100 Mo target.

Radius Optimization of ¹⁰⁰Mo In direct target irradiation approach, radius of cylindrical ¹⁰⁰Mo is changed from 1 mm up to 10 mm and it is found that beyond 4 mm of radius, increase in mass is 125%, 77% and 56% per 2 mm increase in radius, whereas the increase in activity is just 8%, 7% and 2% respectively. Angular distribution of photons suggests that most of the photons from 30 MeV electron beam are generated in forward direction. Therefore, the radius of cylindrical ¹⁰⁰Mo can be reduced to 4 mm in order to reduce overall mass without drastically affecting the activity.

Geometry Optimization The forward peaking bremsstrahlung pattern also suggests that an ellipsoidal or conical/frustum of a cone geometry will be better for the complete utilization of ¹⁰⁰Mo target. To compare these target geometries, viz. cylindrical, ellipsoidal and conical/frustum of a cone, the specific activity of ⁹⁹Mo obtained from these targets is studied. Fig. 5 shows the change in specific activity for various shapes when 30 MeV electron beam hits their flat surface. The overall comparison shows that 1-1.2 r.l. thick conical target with front radius 4 mm gives the highest specific activity and hence utilizes ¹⁰⁰Mo with the best efficiency.

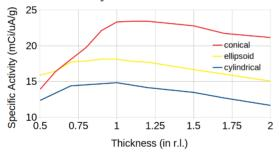


Figure 5: Comparison of specific activity for cylindrical, ellipsoidal and conical/ frustum of cone target geometry.

COMPARISON OF IRRADIATION APPROACHES

Activity obtained through direct target and converter target approach is compared in Fig. 6 to efficient ⁹⁹Mo production. The comparison shows that the activity from direct target is consistently more than the converter target irradiation approach.

RESULT

Activity calculation for converter and direct target approaches with various geometries is done using the simulation code GEANT4. For our system namely 30 MeV electron linac with average beam power of 5-10 kW and ¹⁰⁰Mo target, maximum activity estimated by converter target approach is 0.161-0.322 Ci/g. Whereas, in the case

of direct target approach with conical target geometry maximum estimated activity is 3.904-7.808 Ci/g.

DISCUSSION

Geometry of direct target approach facilitates production and complete utilization of photons in all 4π direction, which increases the overall activity, but cooling the molybdenum target becomes very crucial in this approach. Since the same irradiated target is used for radiochemistry later on therefore, designing the mounting of ¹⁰⁰Mo target for irradiation is very challenging. In converter target approach the entire beam energy is lost due to absorption in tungsten target therefore a cooling mechanism is provided only to tungsten. The variation in the activity values is large in most of the references either in converter target approach or direct target approach. There is no experimental data available to verify the final activity obtained after irradiation. Therefore, a good linac experimental setup to quantify the activity with any beam parameters is important.

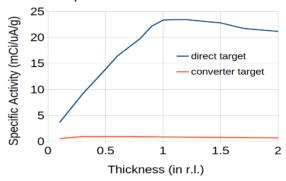


Figure 6: Comparison of ⁹⁹Mo activity obtained from direct and converter target irradiation approaches.

ACKNOWLEDGEMENTS

The author would like to thank Dr. S. V. Suryanarayan and Dr. R. Thomas of Nuclear Physics Division, BARC for their immense help. Author would also like to thank Dr. M.G.R. Rajan for his constant guidance.

REFERENCES

- [1] The Supply of Medical Radioisotopes series, 2017, Nuclear Energy Agency, NEA/SEN/HLGMR (2017) 2, Apr. 2017. https://www.oecd-nea.org/med-radio/docs/senhlgmr2017-2.pdf
- [2] S. C. Van der Marck, A. J. Koning, and K. E. Charlton, "The options for the future production of the medical isotope 99Mo", Eur. J. Nucl. Med. Mol. Imaging, vol. 37, no. 10, pp. 1817–1820, 2010. doi:10.1007/s00259-010-1500-7
- [3] K. J. Bertsche, "Accelerator Production Options for 99Mo", in *Proc. 1st Int. Particle Accelerator Conf. (IPAC'10)*, Kyoto, Japan, May 2010, paper MOPEA025, pp. 121-123.
- [4] A. V. Sabel'nikov et al., "Preparation of 99Mo and 99mTc by 100Mo(γ,n) photonuclear reaction on an electron accelerator, MT-25 microtron," Radiochemistry, vol. 48, pp. 191-194, Mar. 2006. doi:10.1134/S1066362206020172

MC8: Applications of Accelerators, Technology Transfer, Industrial Relations and Outreach

JACoW Publishing doi:10.18429/JACoW-IPAC2021-M0PAB405

IPAC2021, Campinas, SP, Brazil ISSN: 2673-5490

12th Int. Particle Acc. Conf. ISBN: 978-3-95450-214-1

- [5] W. C. Barber and W. D. George, "Neutron Yields from Targets Bombarded by Electrons," Phy. Rev., vol. 116, no. 6, pp. 1551-1559, Dec. 1959. doi:10.1103/PhysRev.116.1551
- [6] H. Naik et al., "An alternative route for the preparation of the medical isotope 99Mo from the 238U(γ , f) and 100Mo(γ , n) reactions" J. Radioanal. Nucl. Chem., vol. 295, no. 1, pp. 807-816, Jan. 2013. doi:10.1007/s10967-012-1958-9
- [7] A. Shaikh et al., "GEANT4 based simulation study of converter and direct target design and optimization of target for 99Mo production using 30 MeV Electron Linear Accelerato", submitted for publication
- [8] A. Deshpande et al., "S-band linac-based X-ray source with $\pi/2$ -mode electron linac" Nucl. Inst. Meth. A, vol. 637, no. 1, pp. S62-S66, 2011. doi:10.1016/j.nima.2010.02.023