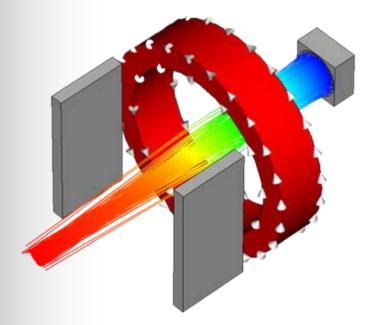
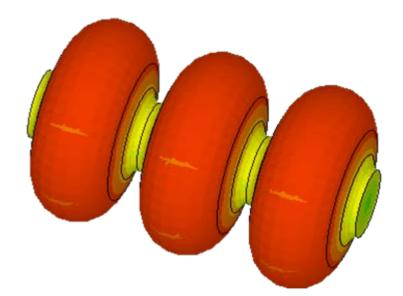
# CST's commercial Beam-Physics Codes

Ulrich Becker CST (Computer Simulation Technique)







1

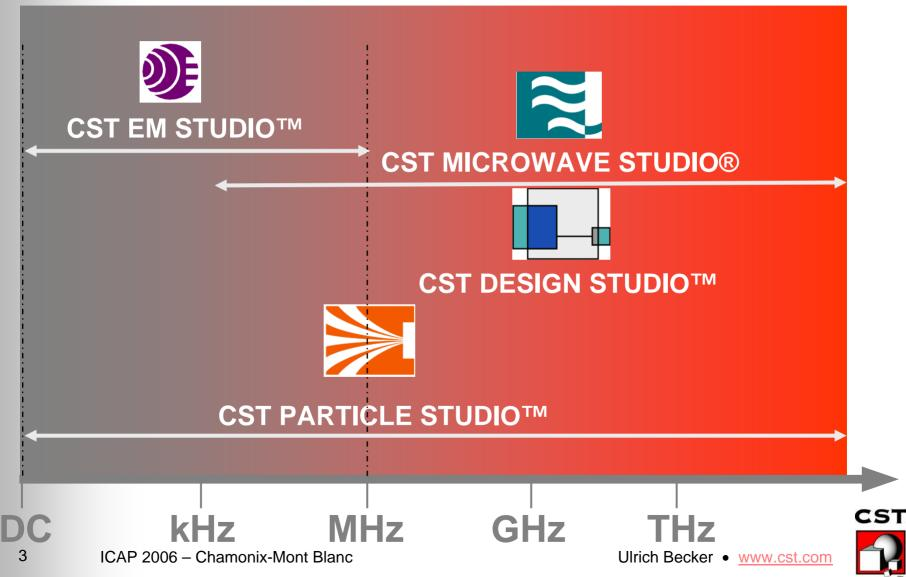
# Outline

- Overview CST STUDIO SUITE
- Accelerator related examples with
  - CST MICROWAVE STUDIO
  - CST EM STUDIO
  - CST PARTICLE STUDIO
- New key features in version 2006B
- Summary

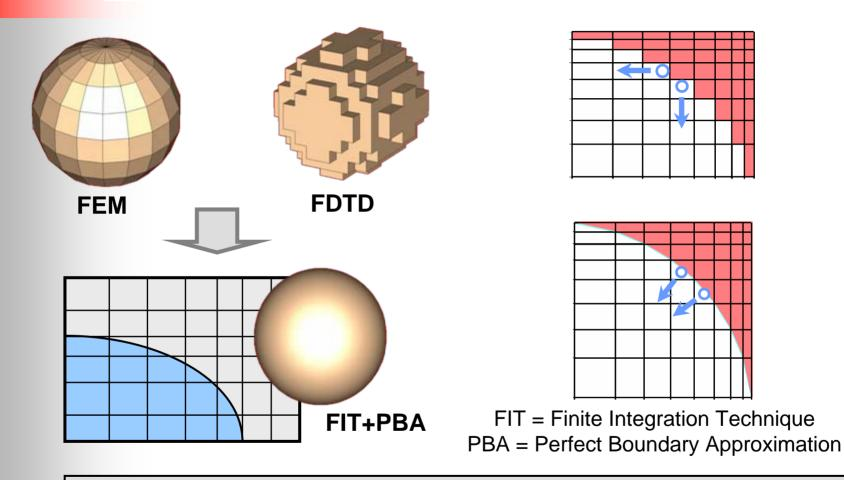


2





### **Used discretization technique**

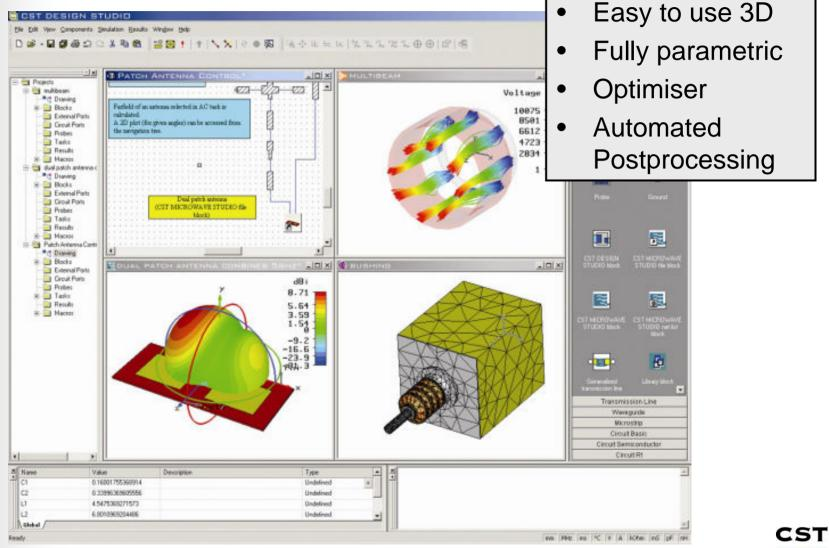


 Representation of rounded objects
 Simple explicit Time Algorithm (like FDTD, but no staircase meshing, no matrix inversion)



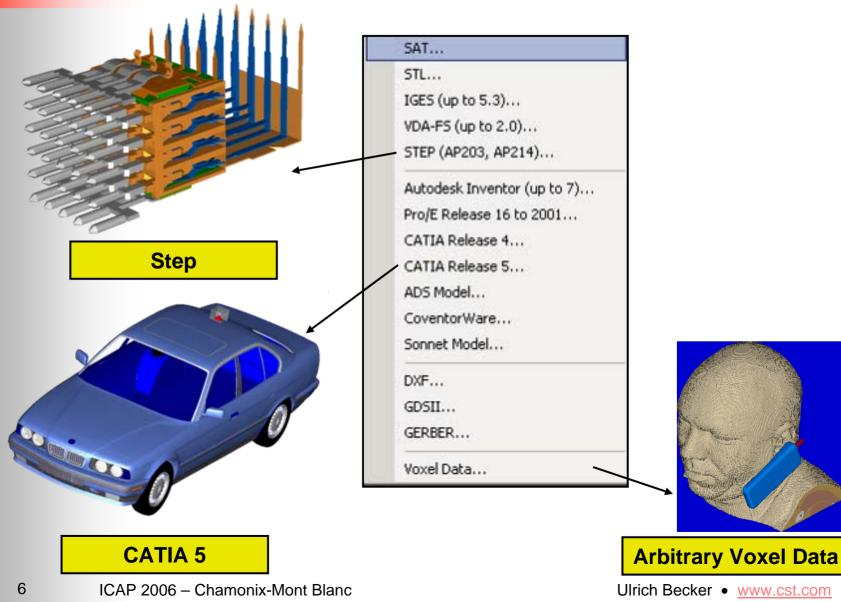
# **CST STUDIO SUITE**

#### Interface





## **Mechanical CAD Systems**






# **CST MICROWAVE STUDIO**®

#### **Some selected Application Areas**

- Classical MW
  - Waveguide, Antenna, Filter, Coupler, Balun, Splitter, Cavity, Connector
- EMC/EMI
- SI

7


- RFID
- Medical
  - Mobile Phones & SAR
  - CT/NMR



ICAP 2006 – Chamonix-Mont Blan











### CST MICROWAVE STUDIO® Solver

General Purpose Solver 3D-Volume		
!т	Transient	<ul> <li>Large problems</li> <li>Broadband</li> <li>Arbitrary time signals</li> </ul>
	Frequency Domain	<ul> <li>Narrow band / single frequency</li> <li>Small problems</li> <li>Periodic structures with Floquet port modes</li> </ul>
Special Solver 3	D-Volume: Cl	osed Resonant Structures
łE	Eigenmode	<ul> <li>Strongly resonant structures, narrow band</li> <li>Cavities</li> </ul>
Resonant	FD Resonant	Strongly resonant, closed structures
Special Solver 3	BD-Surface: La	rge open metalic structures
11	Multi-Level Fast Method of Moments	<ul> <li>Large Structures</li> <li>Dominated by metal</li> </ul>





# **Example Superconducting Cavity**

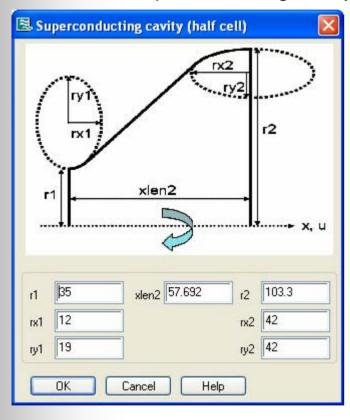
R over Q (Mode 1) beta=1

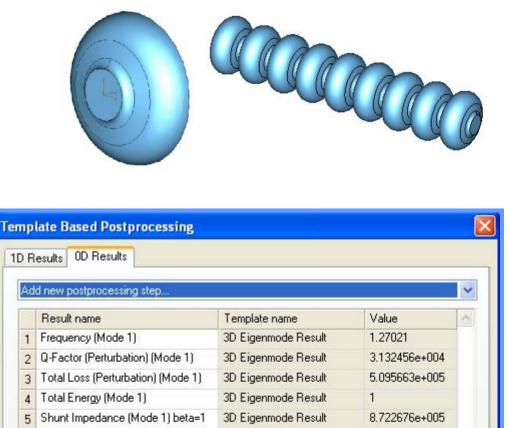
Voltage (Mode 1)

6

7

easy construction via Macros -> Construct -> Superconducting Cavity





3D Eigenmode Result

3D Eigenmode Result

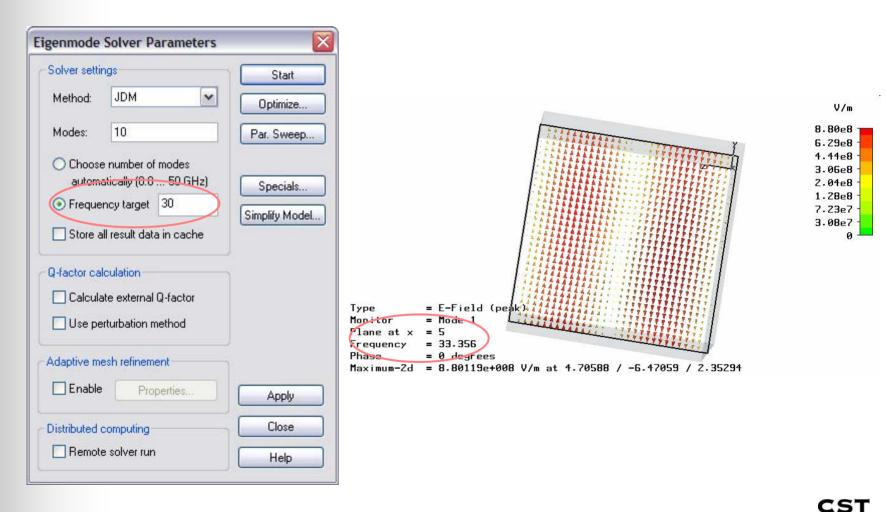


9

27.8461

2.955593e+006

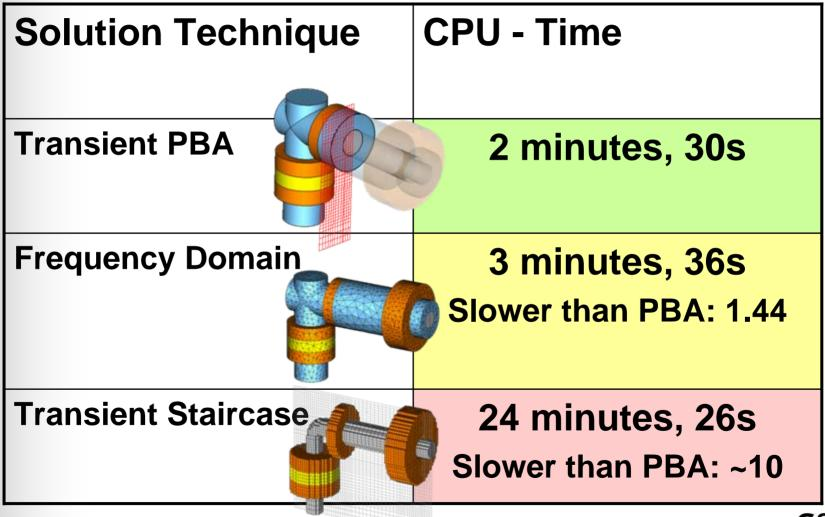
# Efficient simulation of high order Eigenmodes by choosing a frequency target



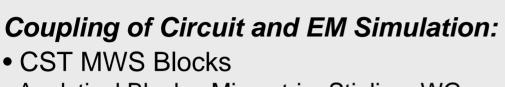


# **Comparison and Cross Verification**

Transient-PBA, Transient-Staircase, Frequency Domain



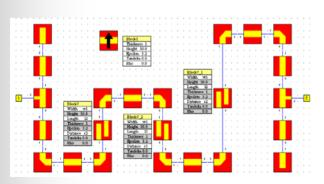


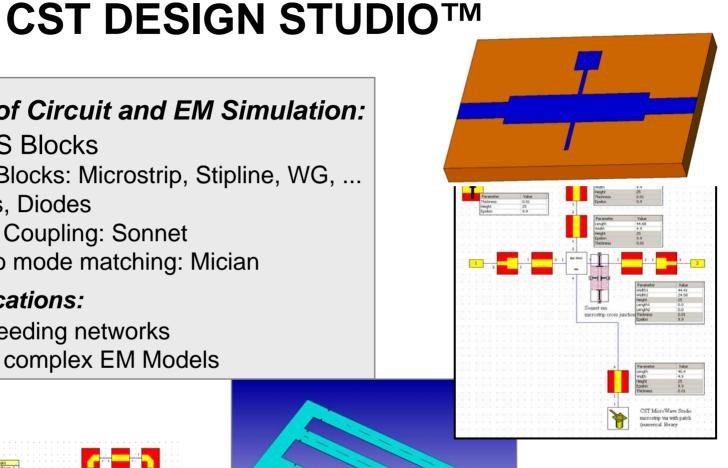


- Analytical Blocks: Microstrip, Stipline, WG, ...
- Transistors, Diodes
- Planar EM Coupling: Sonnet
- Coupling to mode matching: Mician

#### Main Applications:

- Antenna Feeding networks
- Splitting of complex EM Models





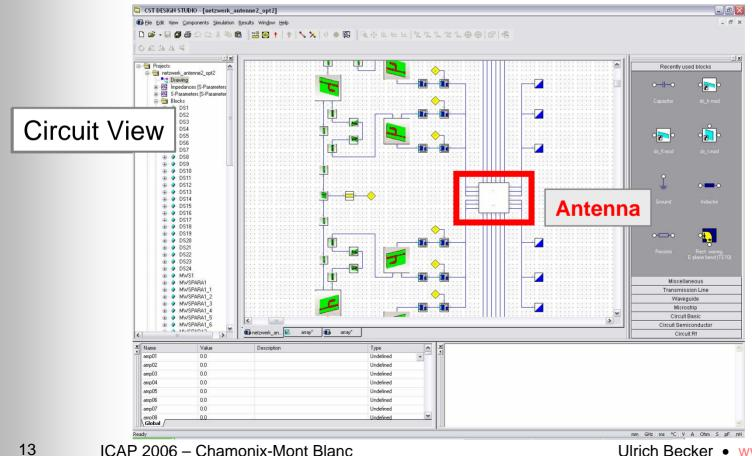


**Multiplexer** 

### **Co-Simulation CST DS – CST MWS**

Toggle between Circuit-Block View and 3D Model View

Easy optimisation and parameter sweeps for complete circuit model



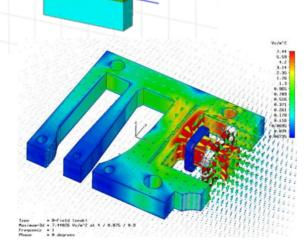


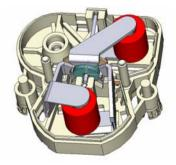


- Sensors: Inductive, Capacitive
- Actuators
- NDT
- Transformers
- Motors

14

Magnets









# **CST EM STUDIO**<sup>™</sup>

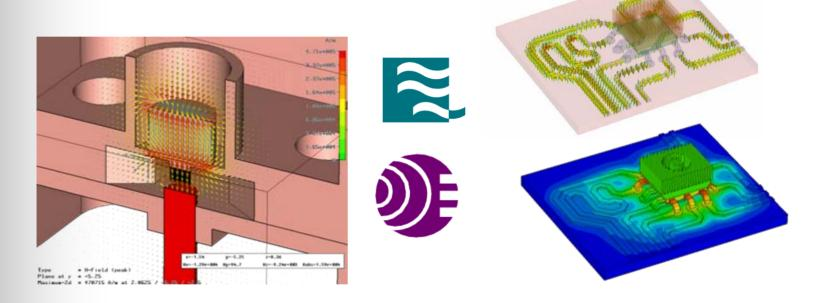
#### **Solver Overview**

Solver	
Electrostatic	
Magnetostatic	
<b>1</b> Stationary Current	
Low-Frequency (new: EQS-Solver)	
Temperature	
	CST



### Co-Simulations CST MWS – CST EMS

#### Ferrite magnetisation Thermal Analysis of electric losses




- 1. Static Magnetisation CST EMS
- 2. HF Analysis CST MWS

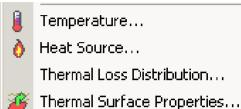
- 1. Currents: CST MWS
- 2. Temperature Analysis: CST EMS



# **Thermal Calculation**



CST EM STUDIO **2006B** is able to perform a thermal simulation inlcuding surface and volume losses from a previous eigenmode simulation

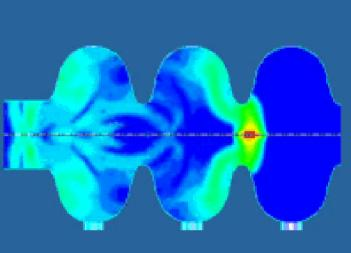


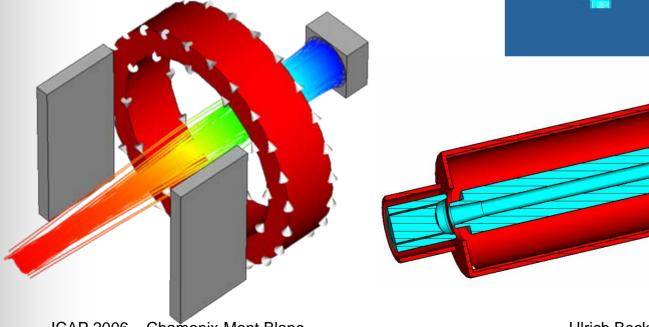
Source:	ОК
Eigenmodes (Mode 1) 🛛 👻	Cancel
Source parameters: Frequency:	Specials
1.27021	Delete Source
Scaling factor (RMS power):	Help
1.0 Consider volume losses Consider surface losses	





- Gun and Collector Analysis
- Wakefield Analysis
- Link to MAFIA PIC codes

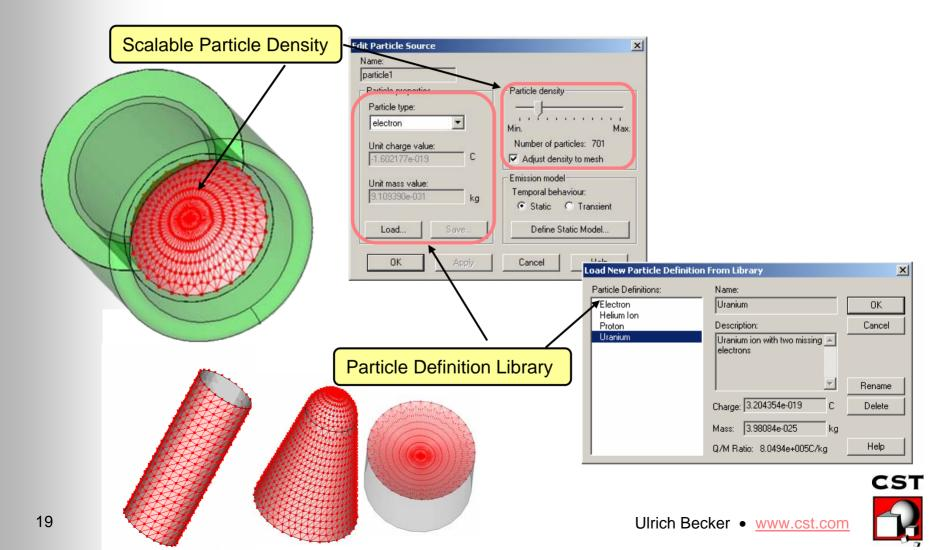






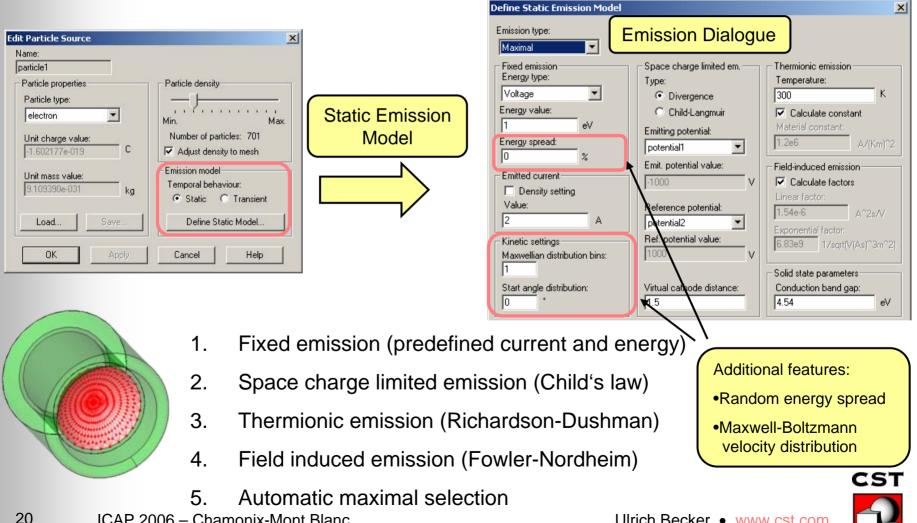
# **Particle Emission**

#### **Particle Source Definition:**



# **Particle Emission**

#### **Static Emission Models:**

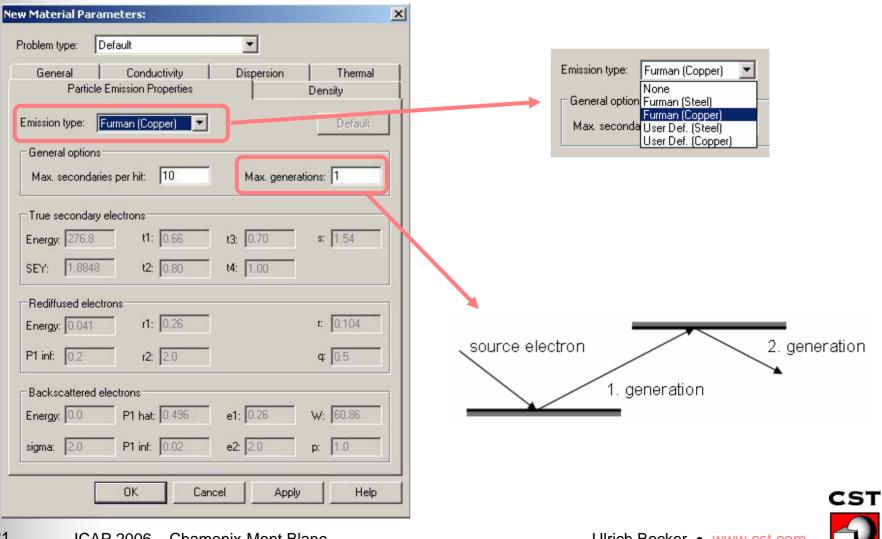


ICAP 2006 - Chamonix-Mont Blanc

Ulrich Becker • www.cst.com



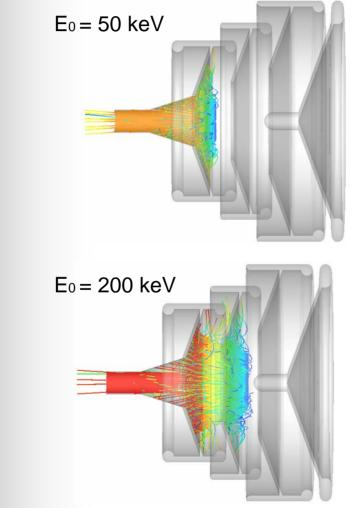
## **Secondary Electron Emission**

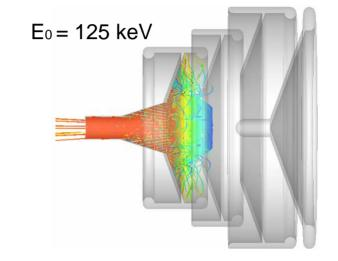


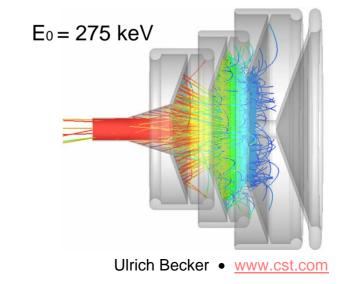


# **Secondary Electron Emission**

#### **Example: Collector**

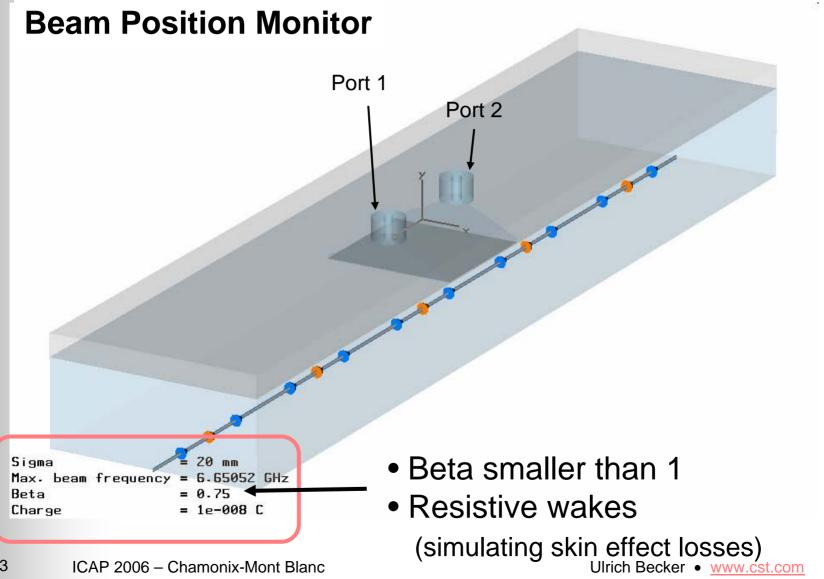






CST

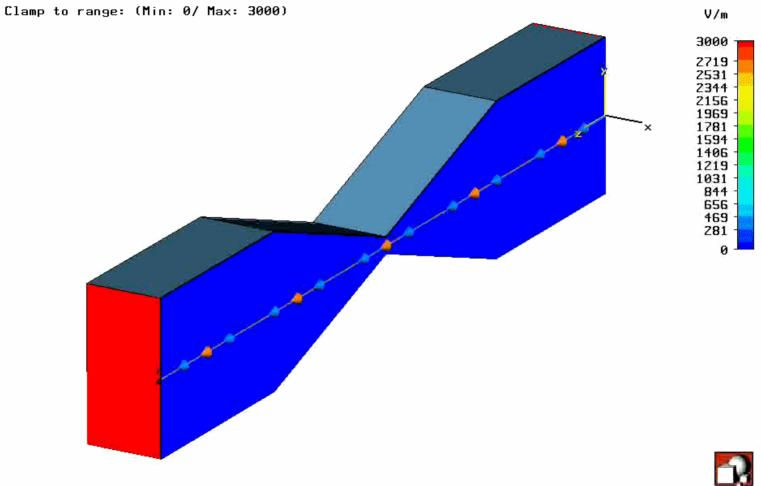
# **Wakefields**





## Wakefields

#### Collimator



24



CST

# CST STUDIO SUITE<sup>™</sup> 2006B

# (currently in beta-phase, released in couple of weeks)



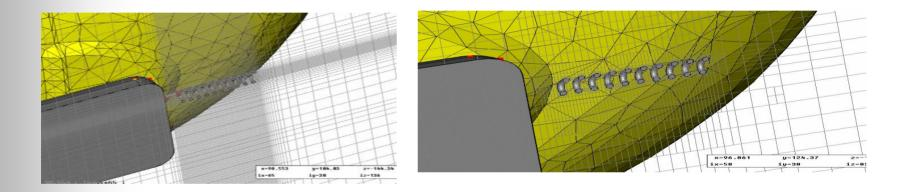
#### **New Key Features**



# Time Domain Solver - Subgrids

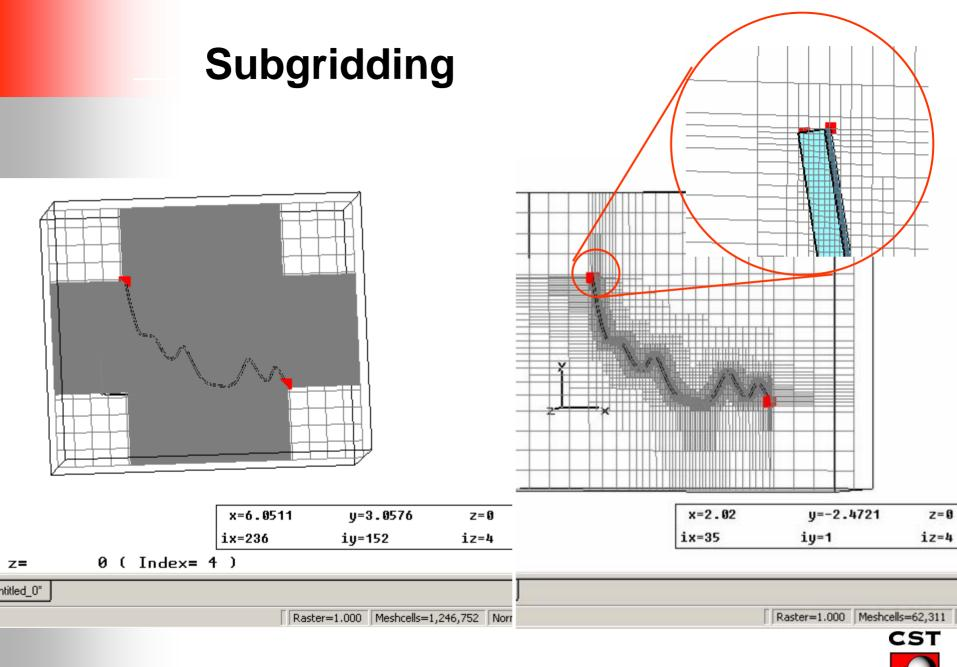
1.9 Million cells

#### 260.000 cells



#### Here: Subgridding reduces number of cells by factor > 7







### **Some More New Features...**

- Linux version of MWS-T + F solver modules
- 64 Bit version of all solvers
- Solver Speedup for most hardware platforms
- Slanted WG-ports for HF TET solver
- SPICE-like Time Domain Solver integrated in CST DESIGN STUDIO



# Summary

- 3D Solution of Maxwell's equations using Finite Integration Technique
- Different Mesh Types + different solvers
   Easy Cross Verification increases reliability
- Accelerator related examples with
  - CST MICROWAVE STUDIO
  - CST EM STUDIO
  - CST PARTICLE STUDIO

