CONFERENCE STAFF EDUCATION

Cathy Eyberger Argonne National Laboratory

Setting up the directory structure for papers

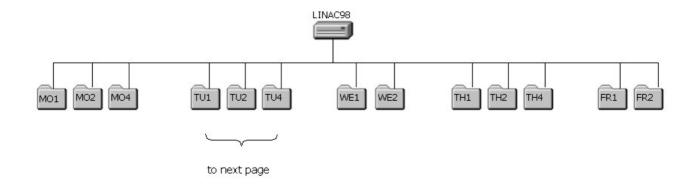
Receiving papers

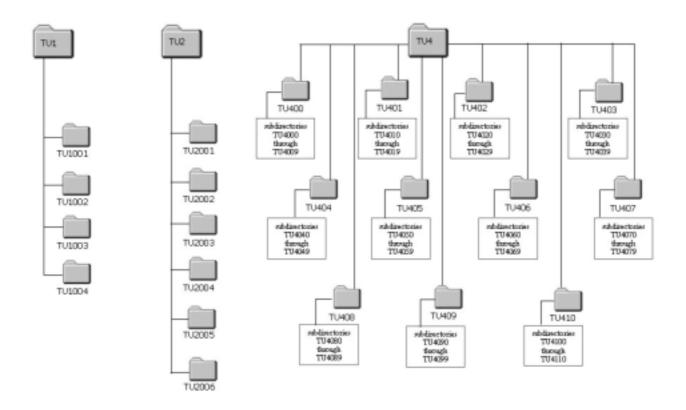
Processing papers

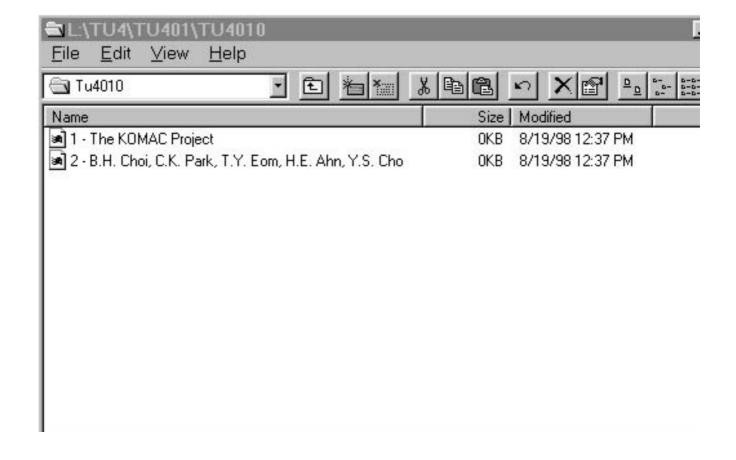
Some common problems

Sample papers

Setting up the directory structure for papers







Receiving papers

Material received from authors

- Diskette/CD with electronic files
- Hard copy of paper
- Paper submission sheet
- Copyright transfer form (add paper ID #)

Material placed in folder

- All of the above except copyright transfer form
- Manuscript processing sheet

Database check

- Check paper title
- Check authors
- Enter number of pages
- Enter keywords

Processing papers

Copy author files to corresponding subdirectory on the hard drive

Create the PDF file

- Check distiller settings if using a new computer
- Use author's PostScript (PS) file; if none, create one from source file
- Distill PS file into portable document format (PDF) file

Process the paper -- check the following:

- Fonts (Times, Symbol, Zapf Dingbats)
- Margins (overlay with transparency template)
- Quality of PDF file (text legible, figures display quickly)
- Crop pages to 210 mm x 279 mm

Processing papers (continued)

Identify problem papers

- Fixable
 - Edit PDF file with Pitstop (for minor font problems, correcting text, resizing tables or images)
 - Run Tailor on PS file (for some graphics and text)
 - Edit source file
- Not fixable contact author

Some common problems

- Can't read diskette
 - Try reading on a Mac
 - Have author resubmit
- Virus on diskette
 - Remove from system and notify author
- Postscript file won't distill
 - Run Tailor on PS file OR recreate PS file from source
- Columns/gutters are wrong size
 - Edit source and recreate PS and PDF files
- Figure is too big—won't display or displays very slowly
 - Have author resubmit **OR** scan image if a clean copy is available
- Paper is too long
 - Have author edit at conference and recheck edited paper
- Need to edit source (e.g., to change margins) but source file not provided or it's written with a word processor we don't support
 - Have author make changes and resubmit PS file

Some common problems (continued)

- When source file is opened, one or more files are missing
 - Have author supply missing files
- Fonts are illegible
 - Word: sometimes fixed by opening source file and recreating PS and PDF files
 - LaTeX: recreate PS file with Type 1 fonts loaded
- Files are compressed with nonstandard compression software
 - Hope someone else has provided it J
 - Have author resubmit

