## STUDY FOR A RACETRACK FFAG BASED MUON RING COOLER

A. Sato\*, Osaka University, Osaka, Japan

### Abstract

A design study for the muon cooling in scaling FFAG lattices with racetrack-shape in underway. The ring has straight sections with scaling FFAG magnets, which make enough space to install kicker magnets to inject and extract the muon beam. A muon cooling ring based on the PRISM-FFAG has been studied. This paper reports progress of the study.

#### INTRODUCTION

The 6D-emittance reduction of a muon beam is essential for future neutrino factories and muon colliders. Ionization cooling was proposed to achieve a quick muon cooling, since the muon lifetime is 2.2  $\mu$ s in its rest frame. Since the emittance reduction in the muon ionization cooling is achieved by repeated channels of an absorber and an RF cavity [1], a long muon cooling channel is necessary to achieve a required emittance reduction for a neutrino factory and a muon collider. Such channels need a high cost of construction. A cooling section using a ring (ring cooler) would be more cost-effective than that consists of straight channels, since a number of RF systems and absorbers would be reduced. Some designs for the ring cooler have been proposed [2]. These designs, however, have some issues must be solved: injection/extraction and their kicker system, effects of windows for absorbers, and RFs.

The study in this paper is the first attempt to design a ring cooler using the following ideas: (1) a racetrack scaling FFAG ring, and (2) superfluid helium wedge absorbers. The racetrack FFAG can be realized by new ideas of a straight beamline consists of scaling FFAG type magnets, which was proposed recently by Y. Mori and S. Machida, et.al. [6]. These ideas bring new possibilities to design of the scaling type FFAGs such as a dispersion suppressing section in a FFAG ring and an enough space to install devices for kicker systems. New ideas with the racetrack FFAG are actively discussed for example in the PRISM task force [3] and FFAG workshops [4]. FFAG as a muon ring cooler is not well studied yet. Papers by H. Schönauer report the study on ionization cooling in Japan's FFAGbased neutrino facility [5]. However, there is no other papers on the muon ionization cooling in FFAGs. A typical absorber material proposed in the muon cooling channels is liquid hydrogen, since it has the lowest multiple scattering due to its lowest Z and sufficient ionization loss. Since the liquid hydrogen is an explosive material, its mechanical and engineering design and cooling of the liquid hydrogen are very finicky. On the other hand, helium has no explosion risk and the second lowest Z of any materials. For the superfluid helium, there are more advantages as the absorber material: a lower pressure than the liquid hydrogen and a high thermal conductivity. All of these properties would make the absorber design easier than that with the liquid hydrogen. A thinner absorber window can be used, and a cooling system for the absorber material can be simpler, for instance.

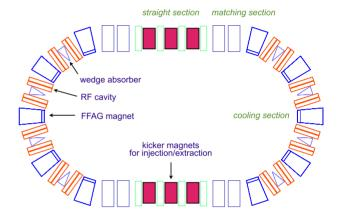


Figure 1: Concept of the muon ring cooler with a racetrack FFAG.

# CONCEPT OF RACETRACK FFAG COOLER

Figure 1 illustrates a concept of the muon ring cooler with a racetrack FFAG. The ring is designed as a scaling type FFAG, since it can achieve a large transverse acceptance and a large momentum acceptance simultaneously. The ring consists of three sections: arc sections for the cooling, which has RF cavities and wedge absorbers; straight sections, which have an enough space to install kicker magnets for injection and extraction; and matching sections between the arc section and the straight section.

Zero-chromaticity and large momentum dispersion in a scaling FFAG would enable effective longitudinal cooling with wedge absorbers. Choosing cooling parameters carefully, 6-D cooling would be possible in this racetrack FFAG cooler.

# MUON COOLING IN PRISM-FFAG BASED LATTICE

As the first step of a study for the racetrack FFAG cooler, muon cooling in a FFAG ring cooler based on the PRISM-FFAG [7] lattice have been studied. Figure 2 shows a ring

03 Linear Colliders, Lepton Accelerators and New Acceleration Techniques

<sup>\*</sup> sato@phys.sci.osaka-u.ac.jp

used in this study. Parameters for the ring are summarized in Table 1. A set of lattice parameters of the PRISM-FFAG ring is used for this study except for the central momentum of the muon beam and the magnitude of magnetic field. The central momentum is 308 MeV/c, since the momentum region of 200-300 MeV/c is suitable for the ionization cooling. Magnetic fields of FFAG magnets are calculated by Opera-3d. The beta function and dispersion function are shown in Fig.3 and Fig.4, respectively. This ring cooler lattice would show a possibility of PRISM-FFAG type FFAG ring as a muon ring cooler and can be considered as a racetrack FFAG without straight sections: an ultimate case of the racetrack. Eight set of four RF cavities and four liquid hydrogen wedge absorbers is installed to the ring as shown in Fig.2. Parameters of the RF cavities and the absorbers are listed in Table 2. The opening angle of the wedge absorbers is adjusted to achieve the minimum momentum spread of the muon beam after 15 turns in the ring. A muon beam is injected to the ring at the point A in Fig.2. The beam eminence at the injection point is summarized in Table 3. The g4beamline [8] is used as a tracking code in

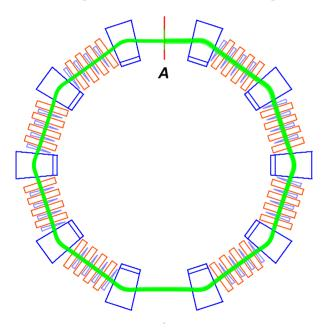


Figure 2: A PRISM-FFAG based lattice for muon ionization cooling used in this simulation study.

this study. A typical track is shown in Fig. 5. The beam information is recorded at the point A at every turn until the 15th turn.

Figure 6 shows the tracking results of horizontal, vertical, and longitudinal phase space, respectively. No emittance reduction was observed in every phase space in this study, although the momentum spread was converted to the time spread as shown in Fig.6. The number of survived muon at each turn was quickly reduced as shown in the figures. These results would be caused by a large beta function of this lattice:  $\sqrt{\beta} [\sqrt{m}]$ =1.25 for horizontal and 1.37 for vertical at the center of straight sections and probably

Table 1: Parameters of the PRISM-FFAG Based Lattice for Muon Ionization Cooling

Circumstance (m)	38	
Number of cells	10	
Field index k	4.6	
F/D ratio	6.0	
Maximum field (T)	1.6	
Central momentum (MeV/c)	308	
Magnet type	DFD triplet	
Magnet aperture	H:100 cm × V: 30 cm	
Horizontal tune	2.73	
Vertical tune 1.58		

Table 2: Parameters of the RF Cavities and the Absorbers

38
10
8
308
4
8.672
3.86
$\mathrm{LH}_2$
4
28.75
8.709

Table 3: Beam Emittance of the Injected Muon Beam

		•	
$E_0^{kin}$		220	MeV
$P_0$		308	MeV/c
$\sigma_x$		4	cm
$\sigma_{p_x}$		15.4	MeV/c
$\sigma_{x'}$	$=\sigma_{p_x}/P_0$	0.05	
$\varepsilon_x^{norm}$	$=eta\gamma\sigma_x\sigma_{x'}$	0.582	cm
$\sigma_y$		4	cm
$\sigma_{p_y}$		4.6	MeV/c
$\sigma_{y'}$	$=\sigma_{p_y}/P_0$	0.015	
$\varepsilon_y^{norm}$	$= \sigma_{p_y}/P_0 = \beta \gamma \sigma_y \sigma_{y'}$	0.175	cm
$\sigma_{cT}$		8	cm
$\sigma_T$		0.2667	ns
$\sigma_{dE}$		20	MeV
$\sigma_{p_z}$		21.1	MeV/c
$arepsilon_L^{norm}$	$= \beta \gamma \sigma_{cT}(\sigma_{p_z}/P_0)$	1.591	cm
$\varepsilon_{6D}$	$= \varepsilon_x^{norm} \varepsilon_y^{norm} \varepsilon_L^{norm}$	0.16	cm <sup>3</sup>

improper parameters of RF and absorbers. In order to improve the cooling efficiency, much detailed studies will be performed.

Using this system, cooling tests with a heater in the absorber will be carried out in the coming year.

03 Linear Colliders, Lepton Accelerators and New Acceleration Techniques

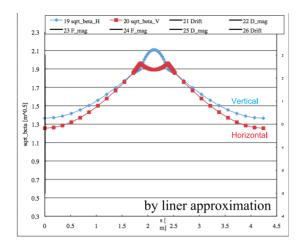


Figure 3: Beta function of the PRISM-FFAG based lattice.

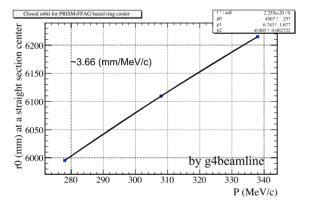


Figure 4: Dispersion function of the PRISM-FFAG based lattice.

## SUMMARY AND FUTURE PROSPECTS

A study for a new muon ring cooler using a racetrack FFAG and wedge absorbers with superfluid helium in underway. As the first attempt, the PRISM-FFAG based lattice was studied. The lattice with the RF and absorber parameters in Table 2 was, however, not suitable for a ring cooler. Possible causes are large beta functions, not enough acceptance, and improper parameters of RF and absorbers. In order to improve the cooling efficiency, much detailed studies will be performed. A new lattice for the ring cooler must be designed. Then matching and straight section including a kicker system for injection and extraction will be studied to complete a racetrack FFAG ring cooler.

### ACKNOWLEDGEMENT

This work was supported by Grant-in-Aid for Scientific Research (B) No.18340065 from the Ministry of Education, Science, Sports, and Culture, Japan.

## REFERENCES

[1] D. Neuffer, Nucl. Instrum. and Meth. A 532 (2004) 26–31,

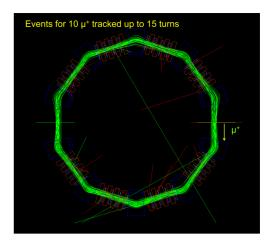


Figure 5: A typical event display of the muon cooling in the PRISM-FFAG based lattice by the g4beamline.

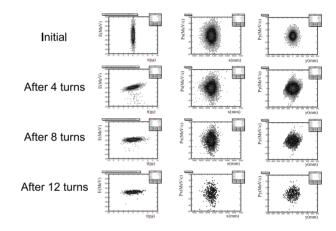


Figure 6: Tracking result: Vertical, horizontal, and longitudinal phase space.

- [2] R.B. Palmer, Nucl. Instrum. and Meth. A 532 (2004) 255-
- [3] J. Pasternak, et. al., "Accelerator and Particle Physics Research for the Next Generation Muon to Electron Conversion Experiment - the PRISM Task Force", In this proceedings, WEPE056.
- [4] Web site for FFAG09: http://conferences.fnal.gov/ ffag09/.
- [5] H. Schönauer, Nucl. Instrum. and Meth. A 503 (2003) 318-321; H. Schönauer, J. Phys. G: Nucl. Part. Phys. 29 (2003) 1739-1742,
- [6] J. B. Lagrange, et.al., "Straight Section in Scaling FFAG Accelerator", Proceedings of PAC09, FR5PFP002; Y. Mori, 'Advanced Scaling FFAG for Muon Accel- eration," presented at NuFact09 (op. cit.); T. Planche, "Scaling FFAG Straight Lines and their Applications, "; S. Machida, "Beam Transport Line with a Scaling Type FFAG Magnet", Proceedings of PAC09, FR5PFP026,
- [7] A. Sato et al., "R&D Status of the High-intense Monochromatic Low-energy Muon Source: PRISM", EPAC'06, Edinburgh, UK, June 2006, WEPLS056, (2006),
- [8] http://g4beamline.muonsinc.com/.